WILEY

Effective Communication and Multidisciplinary Collaboration for Improved Oral Health in Patients with Autism Spectrum Disorder

Strategies to enhance interactions with patients and to meet their oral healthcare needs

Autism spectrum disorder (ASD) refers to a neurodevelopmental condition that affects communication, behaviours, and social interactions



Individuals with ASD may face challenges with their oral health, such as:

The prevalence of ASD is increasing worldwide, currently affecting 1 in 100 children, as per the World Health Organization estimate^{1,2}

Oral health in individuals with ASD^{1,3}



Oversensitivity to sensory stimuli



Motor coordination impairments, necessitating support from parents and/or caregivers

Ċ

Challenges with undertaking effective daily oral care



People with ASD may find toothbrushing difficult due to sensory challenges posed by the taste of toothpaste, feel of bristles, smell or taste of dental products, and difficulty in handling the toothbrush due to motor coordination issues



Restricted range of foods, including flavours and textures

Effective communication is important for individuals with ASD to improve their access to dental care and acclimatise to future visits to the dental professional¹

Communication strategies that dental professionals can adopt when treating individuals with ASD³



Tell-show-do method

Involves explaining and demonstrating the procedure prior to the treatment

- Familiarise and desensitise children and adults Less effective due to lack of joint attention
- Provide one instruction at a time to avoid overwhelming the patient



Voice and speech control

Individuals with ASD may feel overloaded by information, so it is important to use slow and simple communication

- Communicate slowly
- Use direct short sentences or single words when appropriate
- Ask more close-ended questions Limit the use of words
- Limit the use of words



"Just like me" method

- Involves adopting modelling techniques to reinforce the desired behaviour, since children learn by imitation
- Demonstrate the procedure on a sibling or peer when possible



Visit https://oralhealth.knowledgehub.wiley.com/special-healthcare-needs-autism/ for additional resources

Communication strategies that dental professionals can adopt when treating individuals with ASD³



Positive reinforcement

- Involves positive smiling, word reinforcement, good body language, praises, smiles, and care during treatment
- Prior conditioning is essential to achieve desired behaviour
- Positive reinforcement should be related to individual attachments of children with ASD

Body language



Body language is an important form of non-verbal communication when attending to individuals with ASD

- Use calming gestures to build trust Try to gain cooperation in the least restrictive manner
- Maintain eye level while speaking and make eye contact if they are comfortable with it
- Use non-verbal cues to elicit appropriate behaviour when verbal communication is limited



Augmentative and alternative communication

Involves the use of manual signs, speech-generating devices, and picture-based systems

Combining multiple communication-enhancing techniques and tailoring them to address individual requirements is key to ensuring long-term cooperative behaviour¹

Anticipating and preparing patients for dental visits

Desensitisation techniques help patients become familiar with and adapt to dental settings, preparing them for future dental visits³

Visual interventions to enhance communication



- Individuals with ASD tend to be visual learners, and visual interventions can help with behaviours
- Using videos or apps before the visit can help prepare patients for appointments


Picture exchange communication system (PECS)³ uses pictograms and visual aids to explain procedures, such as:


- Effective tooth brushing technique twice daily with special/modified brushes, oscillatingrotating electric toothbrushes, or three-headed toothbrushes and fluoride toothpaste
- Stannous fluoride toothpastes have antibacterial properties to manage biofilm
- Dental procedures Prevention such as fluoride applications and sealants
- Electric toothbrushes result in a significant improvement in gingival health in children with autism⁴

Induces better acceptance



- Can improve behaviours and ensure regular dental visits
- Benefits of PECS^{3,5}
- Reduces fear/anxiety





Leads to improvements in oral and gingival health

Visit https://oralhealth.knowledgehub.wiley.com/special-healthcare-needs-autism/ for additional resources

of treatment

Caregiver education and participation



Caregiver knowledge about oral health drives a positive attitude that fosters healthier oral hygiene behaviour in the cared-for children⁶

Visual interventions and caregiver training, along with increased frequency of visits to dental professionals can provide behavioural support¹

Improve interactions with the dental personnel, caregivers, and the environment¹

Enhance oral hygiene practices at home and improve compliance with future visits

Decrease the need for intervention under sedation and general anaesthesia

Patient and caregiver education, along with regular dental visits, can build trust and increase comfort, promoting cooperative behaviour during subsequent dental visits⁷

Individuals with ASD often have complex medical conditions that require integrated healthcare

Role of multidisciplinary collaboration⁸



Multidisciplinary care in autism is important for considering:

- Any additional medical and social considerations
- The medication they take
- Techniques to ensure better adaptation to dental treatment



Dental practitioners can work with:

- - Speech and language therapists
- Occupational therapists
- General practitioners
- Nurses

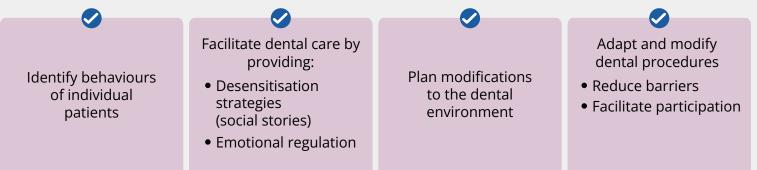


Develop comprehensive care plans



Conduct interdisciplinary meetings to review and adjust care plans

Occupational therapists are the early healthcare professionals to interact with individuals with ASD and can assist dental professionals to^{8,9}:



Visit https://oralhealth.knowledgehub.wiley.com/special-healthcare-needs-autism/ for additional resources

Integrating oral health into general health

This is achieved through:

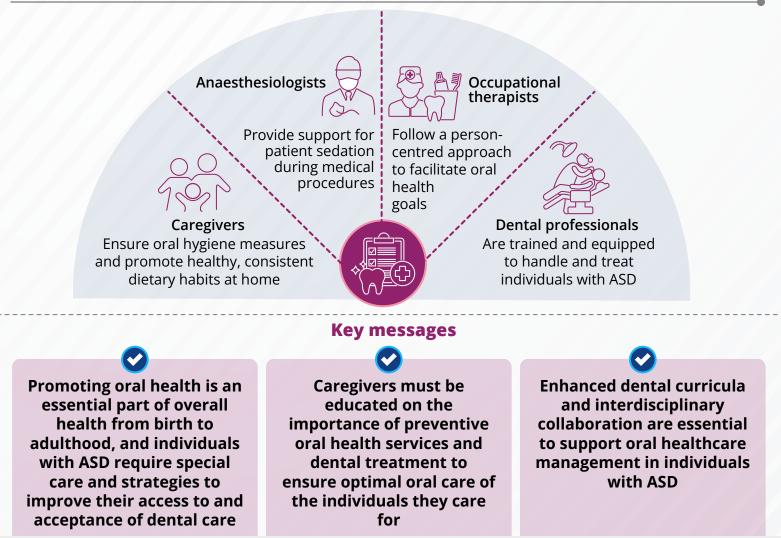
Fostering interdisciplinary collaboration with other fields on care strategies, which may involve7:

- Improving desensitisation approaches using virtual reality or video modelling
- Creating sensory-friendly dental environments
- Providing high-tech alternative techniques to decrease anxiety and improve cooperation

Integrating oral health and systemic health education, which may involve8:

- Enhancing dental curriculum
- Including oral health content in general medical curricula

Optimal oral health in individuals with ASD requires the collaboration of multiple actors^{8,9}



References:

- 1. Pastore, I., Bedin, E., Marzari, G., Bassi, F., Gallo, C., & Mucignat-Caretta, C. (2023). Behavioral guidance for improving dental care in autistic spectrum disorders. Frontiers in Psychiatry, 14.
- 2. World Health Organization. (2023). Autism. https://www.who.int/news-room/fact-sheets/detail/autism-spectrum-disorders. Accessed 16 January 2025. Meharwade, P., Nookala, H., Kajjari, S., Malavalli, P., Hugar, S. M., & Uppin, C. (2021). Bridging the communication gap in autistic children, one picture at a time. Journal of Oral Biology and Craniofacial Research, 11(4), 507–510.
- 4. Vajawat, M., Deepika, P. C., Kumar, V., & Rajeshwari, P. (2015). A clinicomicrobiological study to evaluate the efficacy of manual and powered toothbrushes among autistic patients. Contemporary Clinical Dentistry, 6(4), 500-504.
- 5. Balian, A., Cirio, S., Salerno, C., Wolf, T. G., Campus, G., & Cagetti, M. G. (2021). Is visual pedagogy effective in improving cooperation towards oral hygiene and dental care in children with autism spectrum disorder? A systematic review and meta-analysis. International Journal of Environmental Research and Public Health, 18(2), 789.
- 6. Liu, H., Chen, J., Hsiao, S., & Huang, S. (2017). Caregivers' oral health knowledge, attitude and behavior toward their children with disabilities. Journal of Dental Sciences, 12(4), 388–395. 7. Capurro, C., Telini, G., Canevello, C., & Laffi, N. (2024). A new way to approach ASD children in dentistry. European Journal of Paediatric Dentistry, 25(1), 12–19.
- 8. Como, D. H., Duker, L. I. S., Polido, J. C., & Cermak, S. A. (2020). Oral health and autism spectrum disorders: a unique collaboration between dentistry and occupational therapy.
- International Journal of Environmental Research and Public Health, 18(1), 135.
- 9. Venner, S., Erwin, J., Witton, R., & Paisi, M. (2023). A partnership between occupational therapy and dentistry. British Dental Journal, 234(6), 360.



Visit https://oralhealth.knowledgehub.wiley.com/ special-healthcare-needs-autism/ for additional resources

